





Product Specification

All-in-One Video Processor HD-VP1640

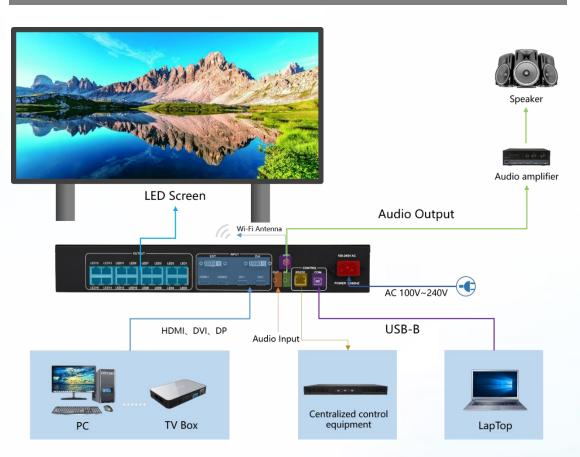
V3.0

Shenzhen Huidu Technology Co., Ltd.



1. Overview

HD-VP1640 is a 2-in-1 video processor, which integrates traditional video processor and 16-way Gigabit network port output. Support 6-channel signal interface input, some signal interface support 4K signal input. Supports arbitrary switching of multiple signals, which can be used for hotels, shopping malls, conference rooms, exhibitions, studios and other scenes that need to be played simultaneously. In addition, VP1640 equipped with Wi-Fi function, support mobile APP wireless operate.



2. Connection Diagram





3. Features

Input

- Support 2*HDMI, 2*DP, 1*DVI, 1*EXT (Default standard DVI interface, support optional SDI interface) signal input, and them support switch at will.
- 1 channel TRS 3.5mm audio input and HDMI audio input.

Output

- Standard 16-way gigabit network port, direct cascade receiving card.
- The maximum loading capacity is 10.4 million pixels, the maximum width is 16000 pixels, and the maximum high is 3840 pixels.
- 1 channel TRS 3.5mm audio output.

Function

- Equipped with Wi-Fi, support mobile APP wireless operate.
- Support brightness setting and Key lock function.
- Preset saving and calling of scenarios, support saving 8 user templates.
- Support 4K@60Hz signal input, point-to-point display.
- Four-windows display, support POP display.



4. Appearance

Front panel:




Key Description			
No.	Key	Description	
1	Switch	AC power input switch	
2		Display menu, screen parameters and other information,	
	LCD screen	used for debug device	
		Input Source Select keypad, 5 input source port	
		selection buttons, corresponding to the input interface	
3	SOURCE	identification on the back panel.	
		BLACK: when you press BLACK and its indicator will be	
		on, the output screen will be in a black state.	
		Function keys, the key multiplexing function is digital	
		selection, generally used when setting the resolution.	
		BRIGHT: Quickly swap out the shortcut keys of the	
		brightness adjustment menu.	
4	FUNCTION	MODE: Quickly pop up the preset mode call menu.	
		PXP: Quickly enter the dual picture layout menu	
		FREEZE: Shortcut key for screen freeze.	
		LOCK: Quickly lock the keys to prevent miss operation.	
		Black: One-touch black screen button.	
		[WIN1]- [WIN4] Button: You can press it to add 1~2	
5	WIN	window display, and its indicator means the currently	
		selected window.	
6	MENU	Short press the knob [OK] key: it means to enter the	
		main menu or input confirmation.	
		Turn the knob clockwise to increase or the next option,	
		counterclockwise to decrease or the previous option.	
		GUIDE: can quickly switch out the "smart navigation"	

Shenzhen Huidu Technology Co., Ltd.



setting interface.	
Return key	
ESC: means to exit the current operation or option.	

Rear Panel:



Input interface				
No.	Name	quantity	Description	
	HDMI	1	HDMI input interface Interface form: HDMI-A Signal standard: HDMI 2.0 backward compatible Resolution: VESA standard, ≤1920x1080@60Hz	
	DP	1	Interface form: DP Signal standard:DP1.2 backward compatible Resolution: VESA standard, ≤3840×2160@60Hz	
2	DVI	1	Interface form: DVI-I socket Signal standard: DVI1.0 Resolution: VESA standard, PC to 1920x1200, HD to 1080p	
	EXT	1 DVI or SDI, Default standard DVI	Interface form: BNC Signal standard: SD-SDI,HD-SDI,3G-SDI Resolution: VESA standard, ≤1920x1080@60Hz	
3	AUDIO IN	1	TRS 3.5mm audio input	
6	Power	1	AC power interface 100-240V, 50/60Hz	

Output interface			
No.	Name	quantity	Description
1	LAN	16	Gigabit Ethernet port
			Transmission speed 1Gbps, used for cascading
	output		receiving cards, transmitting RGB data stream.
			One Gigabit Ethernet port support loading capacity

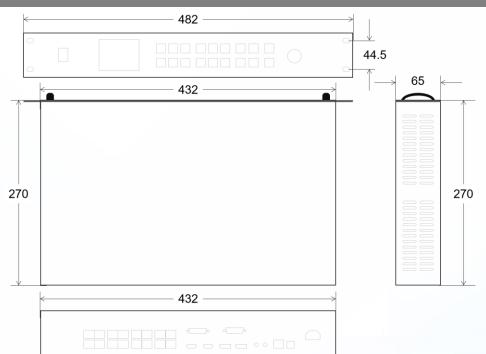
Shenzhen Huidu Technology Co., Ltd.



			655,360 pixels.
3	AUDIO OUT	1	TRS 3.5mm dual channel audio output port Connect audio power amplifier for high-power audio external amplifier

Control i	nterface		
No.	Name	quantity	Description
4	USB-B	1	Connect to the PC, used for debug LED controller
	RS232	1	The integrated control host (i.e. central control) can
			be connected through RS232.
5	Wi-Fi	1	Connect to Wi-Fi antenna to enhance wireless
			signal, mobile APP wireless operation

5. Dimension





6. Basic Parameters

Item	Parameter value
Rated Voltage(V)	AC 100-240V
Working Temperature(℃)	-20℃~55℃
Working Environment Humidity(%RH)	20%RH~90%RH
Storage Environment Humidity (%RH)	10%RH~95%RH

Illustrate:

1. There may be slight differences between the product pictures in the specification and the physical appearance. If you have any questions, please contact the technical support or salesperson for confirmation.

Version Description

V3.0: Update knew bugs, typography optimized for easier reading.